#### Enabling the Electronics Revolution

### **PS2P-ARC** Play Resistant Arc Position Sensor



#### **KEY FEATURES**



#### True touchless operation

Without any internal or external gears or linkages the sensor is easily assembled and calibrated and free from wear and tear over lifetime.



### Immune to radial and axial play

Maintains stable electrical output and specified linearity despite radial and axial tolerances avoiding performance loss and maintenance cost.



### Made for harsh environments

IP69K sealing, high operating temperature range as well as shock and vibration resistance allow the use in the most demanding environments.



#### Compact and low profile package

Without the need for a shaft the sensor is provided in a exceptionally compact and low profile package that fits in space contraint applications.



#### Unlimited mechanical life

The separation of electronics and magnet module allows for a virtually unlimited lifetime independent of number of revolutions.



#### Adaptable to your requirements

Custom mechanical design, programmable transfer function and switch outputs as well as different output protocols and redundancy levels available.

#### DESCRIPTION

Piher Sensing Systems' PS2P-ARC position sensor creates immunity to radial and axial play on pivot joints where misalignment result in poor operational performance and labor intensive maintenance programs.

The magnet is attached to the rotating parts of a pivot joint and the electronics module to the chassis (or vice versa). Without the need for any gears or linkages the sensor is easy to mount thereby delivering additional cost reduction on the production line and improving product reliability and durability during its lifetime.

The PS2P-ARC measures changes in position relative to the sensor by detecting the movement of a sinusoidal magnetized arc magnet that is located in a separate housing and is only sensitive to the flux density co-planar with the IC surface.

The PS2P series is complemented by touchless linear (PS2P-LIN) and angular (PS2P-CON) position sensors. All sensors of the series will deliver the same level of precision and stability throughout their lifetime as on the first day they are installed despite extremes of vibration, shock, temperature and contamination. As absolute sensors they will not loose the values even after a power failure.

#### APPLICATIONS

#### **Off-Highway**

- ► Tractor hitch position
- Boom loader position
- Excavator bucket position
- ► Telehandler position
- ► Forklift height and tilt
- Articulated vehicles pivot joint position

#### Automotive

Active suspension

#### Marine

- ▶ Marine steering and throttle control
- ► Hydraulic arm position

#### Industrial

▶ Robotic arm position

### **Play Resistant Arc Position Sensor**

MECHANICAL SPECIFICATIONS			
Life	Virtually unlimited		
Air gap	2mm ±1mm		
Magnet radius	23mm (Model M009) 31mm (Model M008)		

#### ELECTRICAL SPECIFICATIONS

Linearity <sup>1</sup>		±1% absolute (±0.5% upon request)
Angular range <sup>2</sup>		110 degrees 90 degrees 45 degrees
Output protocol <sup>3</sup>		Analog (Ratiometric) PWM CAN Open CAN SAE J1939
Standard Output function Inverted Redundant		
Switch		Programmable on request
Resolution		Up to 12 bit
Supply voltage Analog and PWM CAN		5V ±10% 7V to 15V (25V on request) 7V to 32V
Single version Supply current Redundant version CAN version		Typ 17 mA
Voltage protection		±10V
Self-diagnostic features		Yes

1 Ferromagnetic materials close to the sensor (i.e. shaft, mounting surface) may affect the sensor's linearity.

2 Other electrical rotational angles on request. 3 CAN protocol available for simple output versions only.

#### ENVIRONMENTAL SPECIFICATIONS

ENVIRONMENTAL SPECIFICATIONS				
Operating and storage temperature <sup>1</sup>	-40° to +125°C			
Shock	50g			
Vibration	10-2000 Hz; 10g; A <sub>max</sub> 0,75 mm			
Sealing	IP67, IP69К			

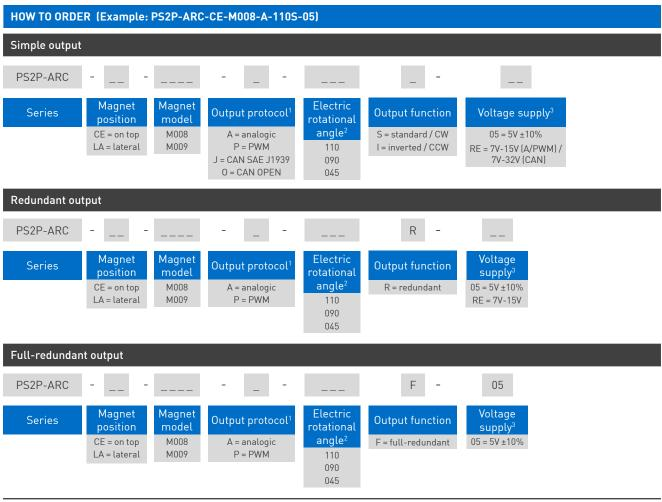
<sup>1</sup>Other specifications available.

#### **CONNECTION SCHEME**

Color	Simple output		Redundant output		Full-redundant	CAN
	5V	7V to 15V	5V	7V to 15V	output	
Brown	Power supply	Power supply	Power supply	Power supply	Power supply 1	Power supply
Blue	Ground	Ground	Ground	Ground	Ground 1	Ground
Black	Signal output	Signal output	Signal output 1	Signal output 1	Ground 2	CAN High
White	n/a	n/a	Signal output 2	Signal output 2	Signal output 2	CAN Low
Red	n/a	n/a	n/a	n/a	Power supply 2	n/a
Yellow	n/a	n/a	n/a	n/a	Signal output 1	n/a
Grey	n/a	Not used	n/a	Not used	n/a	n/a

More instructions of use on www.piher.net. Connector assembly available on request.

**Play Resistant Arc Position Sensor** 



1 The analog output is ratiometric, proportional:

for supply voltage "5V" to input voltage;
for supply voltage "RE" to 5V.

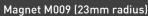
Default frequency for PWM versions is 200 Hz. Others on request. 2 Other electrical rotational angles on request.

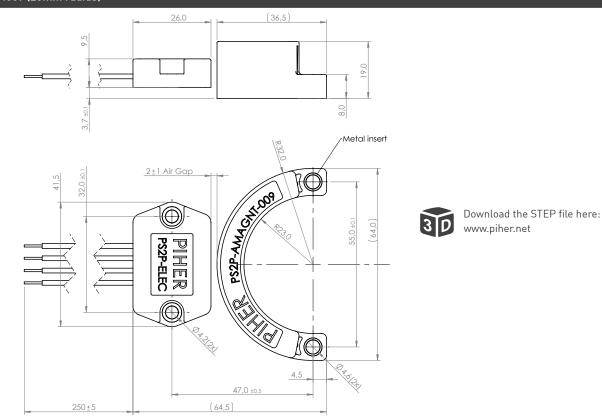
3 Voltages up to 25V available on request.

# **MAGNET POSITION** On Top Lateral

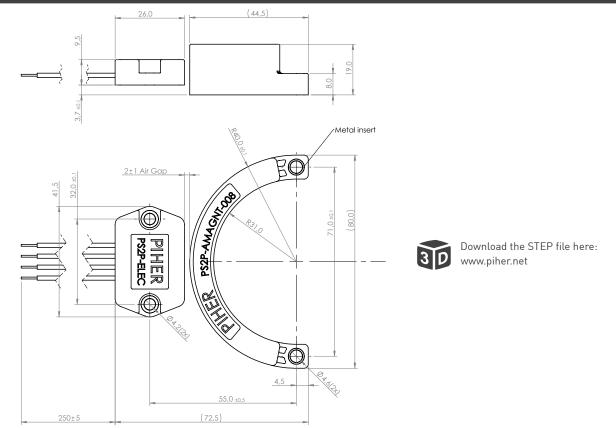
**Play Resistant Arc Position Sensor** 

#### **DIMENSIONS (MM)**





#### Magnet M008 (31mm radius)

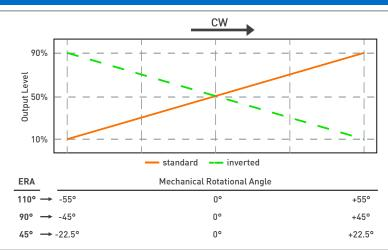


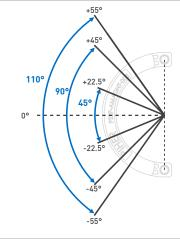
Magnet shown in 0° degree position.

### Amphenol Sensors

**Play Resistant Arc Position Sensor** 







Custom output functions available on request.

#### **APPLICATION EXAMPLES**



0) 10

Active Suspension System (Torsion Bar)

**Tractor Rear Hitch Position** 



#### **Marine Outboard Steering**







RoHS

REACH

Please always use the latest updated datasheets and 3D models published on our website.

ISO 14001:2015

\_ \_ \_ \_ \_ \_ \_ \_

#### Disclaimer

Disclamer: The product information in this statleg is for reference purposes. Please consult for the most up to date and accurate design information. Pher Sensors & Controls S.A., its affiliates, agents, and employees, and all persons acting on its or their behalf (collectively, "Pher"), disclaim any and all liability for any errors, inaccuracies or incompleteness contaned herein or in any other disclosure relating to any product described herein. Pher disclaims any and all liability arising out of the use or application of any product described herein or of any information provided herein to the maximum extent permitted by law. The products perfications do not expand or otherwise modify Pher's terms and conditions of state, including but not limited to the warranty expressed therein, which apply to these products. No license, express or implied, by estoppel or otherwise, to any intellectual property rights is granted by this document or by any conduct of Piler: The products not expressly indicated for use in medica, life-asving, or tife-sustaining applications unless otherwise expressly indicated. Customers using or selling Pher products not expressly indicated for use in such applications do so entirely at their own risk and agree to fully indemnify Pher for any damages arising or resulting from such use or sale. Please contact authorized Pher personnel to obtain writhen terms and conditions or bargare to fully indemnify Pher for such applications. Product names and markings noted herein may be trademarks of their respective owners. Information contained in and/or attached to this catalogue may be subject to export control regulations of the European Community, USA, or other countries. Each recipient of this document is responsible to ensure that usage and/or transfer of any information, please contact the sender immediately. For any PhiPher Exports, Note: All products / technologies are EAR99 Classified commodities. Exports from the United States are in accordance with the Export Administration





#### CONTACT

**Piher Sensing Systems** Polígono Industrial Municipal Vial T2, Nº22 31500 Tudela Spain

\_ \_ \_ \_ \_ \_ \_ \_ \_ \_ \_ \_ \_ \_ \_

#### sales@piher.net

Eur	ope:	+34	948 8	320 4	450
	ericas:	+1 (	536 25	51 08	355
Asia	a Pacific:				
Indi	a:	+91	9538	686	586

#### Page 5 of 5 **Amphenol Sensors**