# ESD-R-NC Toroidal Nanocrystal Cores for Round Cables for Low & High Frequency (with case & with fixing base)



#### **Overview**

The KEMET ESD-R-NC Series solid toroidal cores are designed for use on round cables. KEMET's nanocrystal material allows effective noise suppression in a wide frequency range, which is an impressive solution for any conducted or radiated noise in the kHz to MHz regions. The base type allows fixing the core in the application to avoid contact with other components or stabilizing the cables, and in addition the base's structure can connect the cores together for make it even easier to install.

EMI cores are part of a family of passive components which address the issues of noise or electromagnetic interference (EMI) in circuits or systems.

## **Applications**

- · General purpose inverters
- HVAC
- · Air conditioners
- · Power conditioners
- Industrial equipment
- · Business multifunction printers

#### **Benefits**

- · Wide frequency range
- · Solid construction
- From small to large diameter ring type
- Wide operating temperature range from -40°C to +120°C for standard type and -40°C to +130°C for base type
- UL94 V-0 flame retardant rated case
- Easy to install the with fixing base type with two screws

Standard Case Type



With Fixing Base Type





## **Part Number System**

ESD-	R-	291216Н-	NC	23	-BT
Series	Shape Type	Core Size OD & ID & T Code (mm)	Core Material	Material Specification	Туре
ESD-	Ring	See Table 1	Nanocrystal	21 23	Blank = Standard case BT = With fixing base

## **Turns and Impedance Characteristics**

When the desired performance of an EMI core cannot be obtained with a single pass through the core, the impedance characteristics can be changed with multiple turns.

A turn is counted by the number of lead-wire windings which pass through the inner hole of the core. Windings on the outside of the core do not count.

See Figure 1 for examples of one, two, and three turns.

Adding turns will result in higher impedance while also lowering the effective frequency range.

See Figure 2 for an example.

# **Core Material and Effective Frequency Range**

The Nanocrystal core material is typically effective for frequencies in the broadband range. See Figure 3.

It is recommended to measure the actual frequency range effectiveness in the target application.

Figure 1 - How to count turns

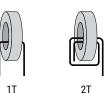




Figure 2 – Relationship between impedance and turn count.

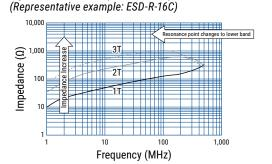
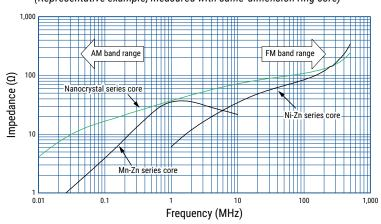


Figure 3 - Effective band range of Nanocrystal core material. (Representative example, measured with same-dimension ring core)





## **Magnetic Permeability of Ferrite Material**

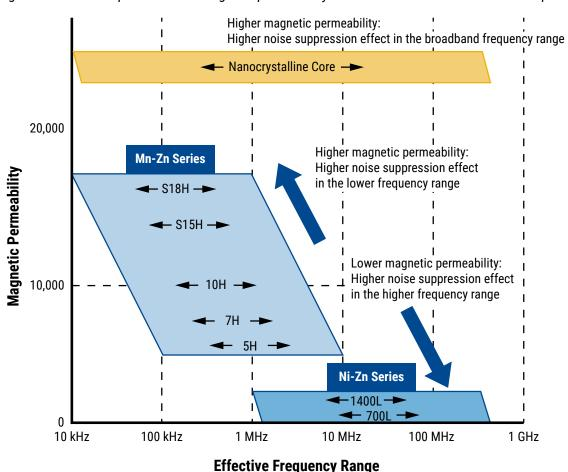
In order to achieve most efficient noise reduction, it is important to select the material according to the target frequency band. Depending on its magnetic permeability, a particular ferrite material or metal material will be effective in a certain frequency band. A schematic representation of the relationship between the magnetic permeability of each material and the corresponding effective band range is shown in Figure 4.

Ferrite materials with higher magnetic permeability are effective in the lower frequency range, while those with lower magnetic permeability are effective in the higher frequency range. Thus, Mn-Zn products are mainly used for reducing conduction noise, while Ni-Zn products are commonly used for radiation noise countermeasures. Metal materials on the other hand are effective throughout the broadband frequency range, in low as well as high frequencies.

The effective frequency range varies depending on core shape, size and number of turns. This frequency dependence of the magnetic permeability as shown in the figure serves for reference purposes only and it should be tested on the actual device to determine its effectiveness.

S18H, S15H, 10H, 7H, 5H, 1400L and 700L are KEMET's proprietary ferrite material names. Other materials can also be available on request.

Figure 4 - Relationship between the magnetic permeability of each material and its effective frequency range





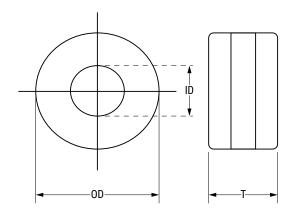
# **Environmental Compliance**

All KEMET EMI cores are RoHS compliant.



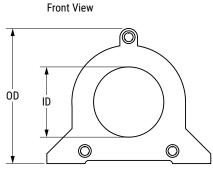
## **Dimensions - Millimeters**

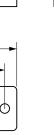
#### **Standard Case Type**



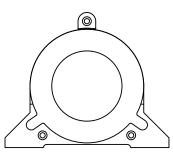
#### With Fixing Base Type

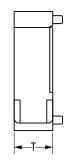
Ф





**Back View** 



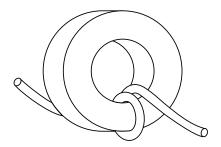


See Table 1 for dimensions

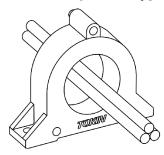


# **Installation Example**

# **Standard Case Type**



# **With Fixing Base Type**



2x M5 screws for ESD-R-783926H-NC21-BT 2x M6 screws for ESD-R-1317426H-NC21-BT

**Front** 



Back



Connecting



#### **Performance Characteristics**

Item	Performance Characteristics			
Operating temperature	Standard case : -40°C to +120°C			
Operating temperature	With fixing base : -40°C to +130°C			
Frequency range	Broadband (low and high) frequency			
Outer diameter	29.0 - 146.0 mm			
Inner diameter	12.7 – 96.0 mm			
Thickness	16.0 – 37.0 mm			
Туре	Case, and with fixing base			
Case flame resistant rating	UL94 V-0			
Material	Nanocrystal			

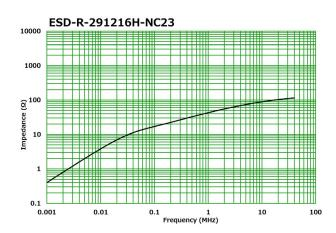


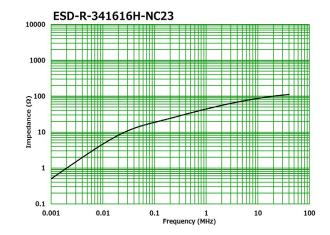
**Table 1 - Ratings & Part Number Reference** 

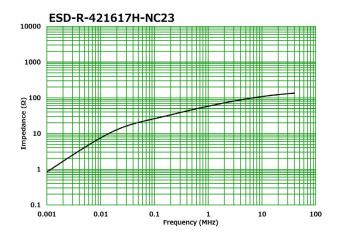
	Dimensions (mm)				Weight	Freq	Frequenc	ency Range <sup>1</sup>		
Part Number	OD Maximum	ID	T Maximum	D Maximum	Е	(g)	Case Color	≤ 10 MHz (AM band range)	≤ 300 MHz (FM band range)	Material
ESD-R-291216H-NC23	29.0	12.7 ±1.0	16.0	-	-	20	Black with yellow tape	Χ	Χ	Nanocrystal
ESD-R-341616H-NC23	34.0	16.5 ±1.0	16.0	-	-	30	Black with yellow tape	Х	Χ	Nanocrystal
ESD-R-421617H-NC23	42.0	16.7 ±1.0	17.0	-	-	57	Black with yellow tape	Х	Χ	Nanocrystal
ESD-R-512936H-NC23	51.0	29.5 ±1.0	36.0	-	-	145	Black with yellow tape	Х	Χ	Nanocrystal
ESD-R-512419H-NC23	51.0	24.4 ±1.0	19.0	-	-	68	Black with yellow tape	Х	Χ	Nanocrystal
ESD-R-613325H-NC23	61.0	33.2 ±1.0	25.0	-	-	186	Black with yellow tape	Х	Χ	Nanocrystal
ESD-R-854626H-NC23	85.0	46.0 ±1.0	26.0	-	-	345	Black with yellow tape	Х	Χ	Nanocrystal
ESD-R-1105826H-NC23	110.0	58.5 ±1.0	26.0	-	-	615	Black with yellow tape	Х	Χ	Nanocrystal
ESD-R-1469637H-NC23	146.0	96.0 ±1.0	37.0	-	-	1200	Black with yellow tape	Χ	Χ	Nanocrystal
ESD-R-783926H-NC21-BT	78.0	39.5 Min.	26.0	95.0	80.0 ±0.5	186	Black	Χ	X	Nanocrystal
ESD-R-1317426H-NC21-BT	131.0	74.0 Min.	26.0	181.0	150.0 ±0.5	560	Black	X	Χ	Nanocrystal

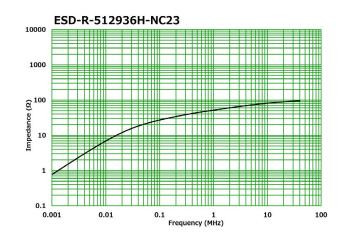
<sup>&</sup>lt;sup>1</sup> Frequency range is for reference only. Please test with actual device before use.

# Impedance vs. Frequency



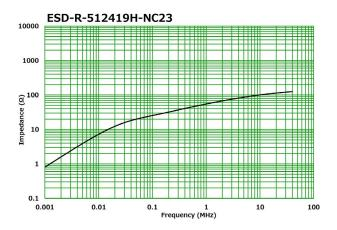


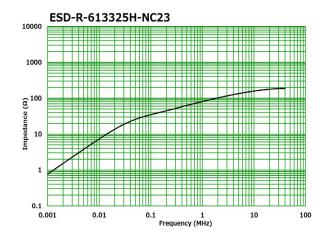


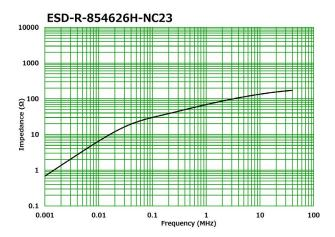


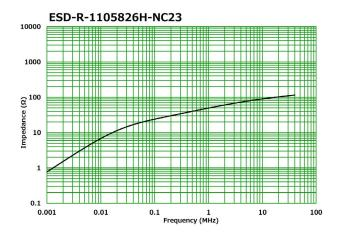


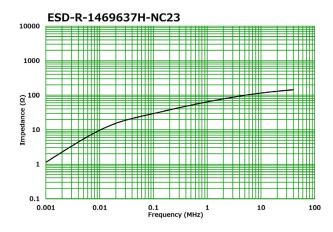
## Impedance vs. Frequency cont.

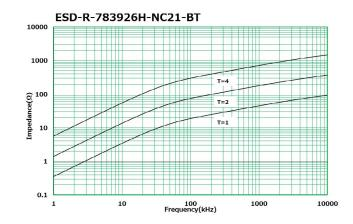






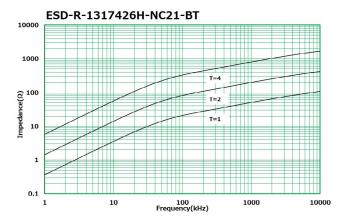








# Impedance vs. Frequency cont.



# **Packaging**

Part Number	Packaging Type	Pieces per Box	
ESD-R-291216H-NC23		300	
ESD-R-341616H-NC23			
ESD-R-421617H-NC23		200	
ESD-R-512936H-NC23		60	
ESD-R-512419H-NC23		100	
ESD-R-613325H-NC23	Tray	60	
ESD-R-854626H-NC23		24	
ESD-R-1105826H-NC23		12	
ESD-R-1469637H-NC23		6	
ESD-R-783926H-NC21-BT		30	
ESD-R-1317426H-NC21-BT		9	



## **Handling Precautions**

EMI Cores should be stored in normal working environments. While the EMI Cores themselves are quite robust in other environments, avoid exposure to high temperatures, high humidity, corrosive atmospheres and long term storage for case, snap-on and split types.

KEMET recommends that maximum storage temperature not exceed 40°C and maximum storage humidity not exceed 75% relative humidity. Atmospheres should be free of chlorine, sulfur and alkali bearing compounds. Avoid also storage near strong magnetic fields as this might magnetize the product.

Temperature fluctuations should be minimized to avoid condensation or cracks on the parts. Mechanical shocks can bring to cracks as well.

## **Export Control**

#### For customers in Japan

For products that are controlled items subject to the "Foreign Exchange and Foreign Trade Law" of Japan, the export license specified by the law is required for export.

#### For customers outside Japan

EMI Core products should not be used or sold for use in the development, production, stockpiling or utilization of any conventional weapons or mass-destructive weapons (nuclear weapons, chemical or biological weapons, or missiles), or any other weapons.



## **KEMET Electronics Corporation Sales Offices**

For a complete list of our global sales offices, please visit www.kemet.com/sales.

#### **Disclaimer**

YAGEO Corporation and its affiliates do not recommend the use of commercial or automotive grade products for high reliability applications or manned space flight.

All product specifications, statements, information and data (collectively, the "Information") in this datasheet are subject to change. The customer is responsible for checking and verifying the extent to which the Information contained in this publication is applicable to an order at the time the order is placed. All Information given herein is believed to be accurate and reliable, but it is presented without guarantee, warranty, or responsibility of any kind, expressed or implied.

Statements of suitability for certain applications are based on KEMET Electronics Corporation's ("KEMET") knowledge of typical operating conditions for such applications, but are not intended to constitute – and KEMET specifically disclaims – any warranty concerning suitability for a specific customer application or use. The Information is intended for use only by customers who have the requisite experience and capability to determine the correct products for their application. Any technical advice inferred from this Information or otherwise provided by KEMET with reference to the use of KEMET's products is given gratis, and KEMET assumes no obligation or liability for the advice given or results obtained.

Although KEMET designs and manufactures its products to the most stringent quality and safety standards, given the current state of the art, isolated component failures may still occur. Accordingly, customer applications which require a high degree of reliability or safety should employ suitable designs or other safeguards (such as installation of protective circuitry or redundancies) in order to ensure that the failure of an electrical component does not result in a risk of personal injury or property damage.

Although all product-related warnings, cautions and notes must be observed, the customer should not assume that all safety measures are indicated or that other measures may not be required.

When providing KEMET products and technologies contained herein to other countries, the customer must abide by the procedures and provisions stipulated in all applicable export laws and regulations, including without limitation the International Traffic in Arms Regulations (ITAR), the US Export Administration Regulations (EAR) and the Japan Foreign Exchange and Foreign Trade Act.